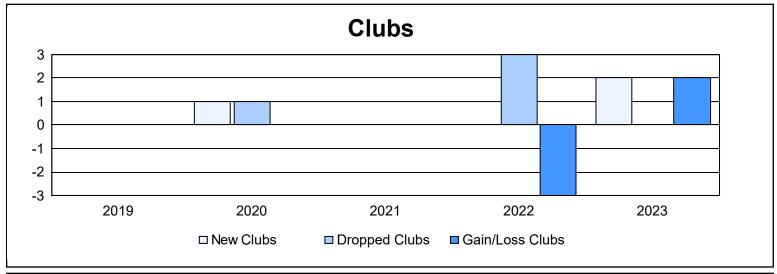
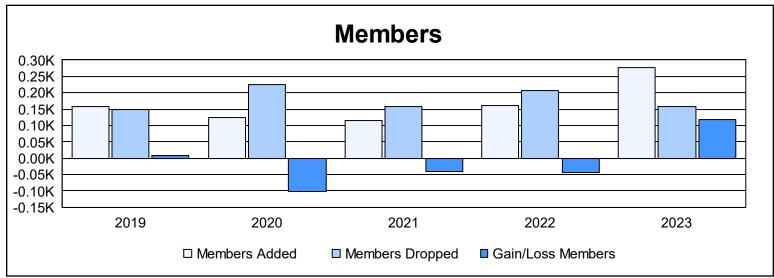
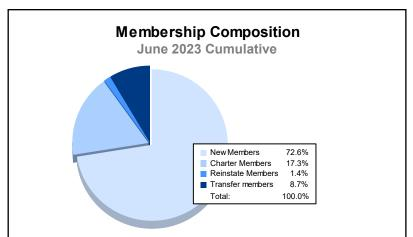
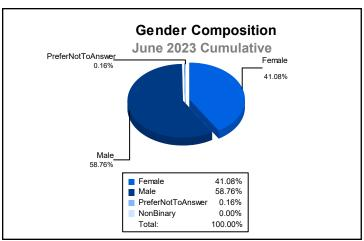
District 22 D As of June 2023 Cumulative

Year	New Clubs	Dropped Clubs	Gain/ Loss Clubs	New Members	Charter Members	Reinstate Members	Transfer Members	Total Member Added	Total Members Dropped	Gain/ Loss Members
2018-2019	0	0	0	144	0	8	5	157	148	9
2019-2020	1	1	0	78	23	12	10	123	224	-101
2020-2021	0	0	0	85	6	13	11	115	157	-42
2021-2022	0	3	-3	136	1	4	20	161	206	-45
2022-2023	2	0	2	201	48	4	24	277	159	118
Average	1	1	0	129	16	8	14	167	179	-12









MBR0065 Page 2 of 2 5/10/2024 0:27:26PM